
GROUP 2 LOUVRES

Medium size Rectangular louvres: 135 Hi-Span, 165 Hi-Span

165MM HI-SPAN BALUSTRADE LOUVRES


Operable or end fixed balustrade louvres



REFER TECHNICAL DETAILS PAGE 10.2.42



AUSTRALIAN COMPLIANT OPERABLE OR FIXED BALUSTRADE SYSTEM

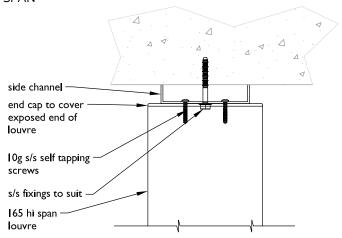




VERTICAL END FIXED PANEL -165MM HI-SPAN VERTICAL LOUVRES

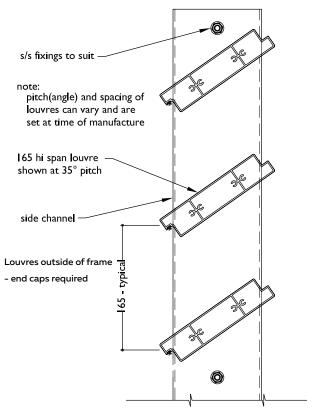
AUSTRALIAN COMPLIANT OPERABLE OR FIXED BALUSTRADE SYSTEM

PLAN - END FIXED 165 HI-SPAN



END FIXED 165 HI-SPAN LOUVRE

SECTION - END FIXED 165 HI-SPAN LOUVRE



END FIXED 165 HI-SPAN LOUVRE